

Kit: HAdVA-RPP30DNA Quantity: 100 x 20µL PCR reactions Duplexed assay: Human Adenovirus A and human genomic RPP30 DNA Gene: DNA polymerase SKU: PNP-ADEA-D-100

# (RUO). Research Use Only. Not for use in Diagnostic Procedures.

#### **CONTENTS**

The HAdVA-RPP30DNA kit contains a mixture of primers/probe targeting the gene of the DNA polymerase (Protein ID: UXO93249.1) in human Adenovirus A (also called mastedenovirus types 12, 18, 31). The primers and probes in Tube 1 are provided as a 20X concentrated working solution. The fluorophore of the human Adenovirus A probe is FAM<sup>TM</sup> and the quencher is BHQ-1<sup>TM</sup>.<sup>1,2</sup> The same mix also contains primers/probe targeting human RPP30DNA Intron I (20X concentrated) as a PCR positive control assay for human samples. The fluorophore of the RPP30DNA probe is HEX<sup>TM</sup> and the quencher is BHQ-1<sup>TM</sup>.<sup>3</sup> The probes are designed as TaqMan<sup>4</sup> cleavage mechanism and thus the reaction requires a DNA polymerase with 5'-exonuclease activity (we recommend InhibiTaq PLUS qPCR Master Mix, from Empirical Biosciences, Cat number: ITMP-MM-2500).

Tube 2 contains a mixture of synthetic 500 bp DNA constructs containing the amplicon regions of human Adenovirus A and hRPP30 is provided as a positive extraction control. The concentration of each DNA construct is approximately 5,000 copies/ $\mu$ L. The Control DNA constructs are for validation purposes only and <u>Tube 2 should NOT be added to wells for specimen unknowns</u>.

Note: molecular biology grade water should be used to prepare the PCR reactions, which is NOT included in this kit.

#### KIT HANDLING AND CONTAMINATION

The HAdVA-RPP30DNA kit is shipped at ambient temperature, and should be stored at -30 to -15°C. The kit should be kept on ice once thawed.

Any contamination should be avoided by using appropriate personal protective equipment (PPE), powder free gloves, aerosol barrier pipette tips, and a clean hood.



#### Kit contents:

Tube 1: 20X Primer/Probe mix for human Adenovirus A and hRPP30. Tube 2: 5000 copies/ $\mu$ l Positive controls of synthetic DNA for both human Adenovirus A and hRPP30.

#### **EXPERIMENTAL**

Set up your reaction (20 µL) as follows on ice:

Volume (µL)
10
1
2
7

Note: The composition of this reaction is calculated based on the user manual of InhibiTaq PLUS qPCR Master Mix, from Empirical Biosciences. In a reaction with the double positive control, 2  $\mu$ L of the solution from Tube 2 should be added.

A PCR protocol was used in-house for pre-validation on a Bio-Rad CFX96<sup>™</sup> Real-Time System, with the following program:

Step	Thermocycling Protocol:
1	Incubate @ 95 °C for 2 minutes
2	Incubate @ 95 °C for 3 seconds
3	Incubate @ 55 °C for 15 seconds
4	Plate Read
5	Go to Step 2, repeat 44xmore

### **RESULT INTERPRETATION**

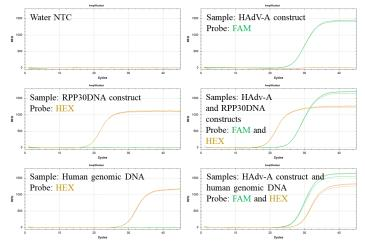
After running the qPCR reaction, perform a regression analysis on the data to determine the quantification cycle, Cq. (Cq is preferred over Ct). Each fluorescence channel with a Cq < 38 cycles and final RFU >200 is considered "positive" or "+" in the Table below.

Human Adenovirus A (FAM™)	RPP30 (HEX™)	Recommended Interpretation
_	_	The PCR reaction failed. Please repeat the experiment
_	+	The sample doesn't contain human Adenovirus A DNA
+	_	The sample contains human Adenovirus A DNA. The sample may not contain human RPP30 DNA
+	+	The sample contains human Adenovirus A DNA and human RPP30 DNA

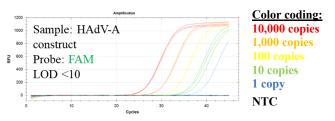
## **PRE-VALIDATION EXPERIMENTS**

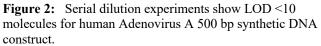
The HAdVA-RPP30DNA kit validation was carried out as a duplexed assay, which simultaneously detects DNA from human Adenovirus A and DNA from the human RPP30 gene, which serves as a positive extraction-control assay.

Experiments were performed in triplicate using the experimental procedure given above, but with different samples added to each reaction. The samples used for the validation experiments contained  $1 \times 10^4$  copies/reaction of 500 bp synthetic DNA constructs (from Twist Biosciences) harboring the regions of interest from human Adenovirus A genome and the RPP30DNA gene, and human genomic DNA. The results of these experiments are shown in **Figure 1** below:



**Figure 1:** Validation experiments with single or double target(s) (given in text boxes for each panel). Both sets of probes and primers are present in every reaction, but positive signal is only observed when the target(s) is present, indicating that the amplification is specific. The **FAM** probe detects human Adenovirus A construct DNA. The **HEX** probe detects RPP30DNA construct and RPP30 gene in human genomic DNA.





**Conclusion:** The data in **Figure 1** indicate that the human Adenovirus A primers and probe are compatible with DNAS RPP30DNA positive control primers and probe in a 2-plex application to detect human Adenovirus A in the matrix of human sample extract.

Limit of detection (LOD) was estimated by performing serial dilution experiments in triplicate (**Figure 2**). For dilution series only human Adenovirus A construct was added. The results show a limit of detection (LOD) <10 copies/reaction.

# CONTACT US

For assistance, please contact DNA Software using the link: https://dnasoft.jira.com/servicedesk/customer/portal/1/group/1/ create/13

Address: Michigan Life Science and Innovation Center, 46701 Commerce Center Dr, Plymouth, MI 48170

Phone: (734) 222-9080

# NOTES

 $^1$  FAMTM (Carboxyfluorescein) is a trademark of Life Technologies, Inc

 $^2$  BHQ-1<sup>TM</sup> (Black Hole Quencher) is a trademark of Biosearch Technologies, Inc.)

 $^3$  HEXTM (Hexachloro-fluorescein), a trademark of Applera Corp.

<sup>4</sup> "TaqMan" is a trademark of Roche Molecular Systems, Inc.